# **WM1PBF Series**

Wall Mount
Patch & Splice
Fiber Enclosure

**CPE/Premise Wiring** 


**FTTP** 

**MDU** 



 ${\it Corporate Headquarters:}$ 

141 Rodeo Drive Edgewood, NY 11717 Phone: 631.789.5000 Fax: 631.789.5063 Toll Free: 888.844.4720 sales@tiitech.com



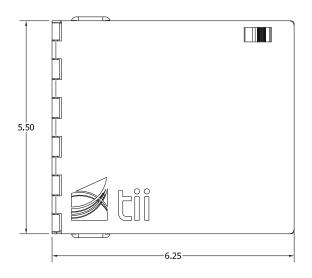
WM1PBF006RSA9

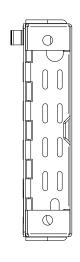
Compact wall mount fiber distribution unit designed to support patching and splicing in one unit. The enclosure has an integrated splice chip, 1 adapter panel, and accommodates a wide variety of fiber termination connector types.

#### **KEY PRODUCT BENEFITS**

- Accommodates up to 12 fiber ports
- Available with factory loaded adapter plate, splice chip and pigtail
- Suitable for loose tube, tight buffer and ribbon cable
- Cable entry tie down points
- Hinged top cover
- Accepts one LGX® compatible adapter plate

# **WM1PBF Series**







Dimensions are in Inches

#### **MODEL NUMBER MATRIX**

WM1PBF	XXX	X	XX	X
	Fiber Ports	Fiber Type	Adapter	Pigtails & Splice Trays
•	006	R = Singlemode	FC = FC	N = None
	008	K = MM62.5 OM1	FA -= FC APC	9 = 900um
	012	C = MM50 OM2	LC = LC	
		S = MM50 OM3	SC = SC	
			SA = SC APC	
			ST = ST	

### **SPECIFICATIONS**

Model #	Description	
Adapter Plates	1	
Splice Trays	12 position splice chip	
Dimensions	1.6" H x 5.5" W x 6.3" D	
Packaging	3" H x 12" W x 12" D	
Weight	5 lbs. empty, 6 lbs. loaded	
Material	18 GA Steel, Black powder coat	

## **ORDERING INFORMATION / ACCESSORIES**

Model #	Description		
WM1PBF	Mini wallmount empty 1 adapter plate capacity		
LG1-xxxxxx-B	LG1 series adapter plates in black (See LG1 datasheet)		